KSC3 SeriesSealed Tactile Switch for SMT 6.2 x 6.2 mm, with 3.5 mm Height Hard Actuator





Specifications

Function	Momentary action		
Contact Arrangement	1 make contact = SPST, N.O.		
Terminals	J bend & Gullwing type for SMT		
Sealing	IP67		
Packaging	Switches delivered on continuous tape & reels of 2,000 pieces Dimensions according to EIA RS-481/ IEC 60286-3 standard External diameter 330 ± 2 mm		

Description

The KSC3 series sealed tactile switches for SMT are designed for small applications and products. Their positive adaptable tactile feeling is perfect for industrial, automotive and consumer applications, such as mobile phones and car door handles. KSC3 switches are IP67 rated, 3.5mm high hard actuator tactile switches.

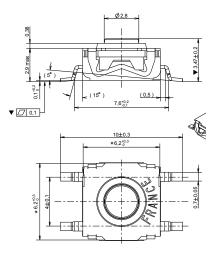
Features & Benefits

- Positive adaptable tactile feeling
- Hard actuator 3.5mm high

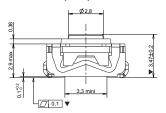
Applications

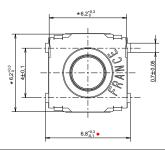
- Industrial electronics
- Consumer products
- Transportation
- Medical

Dimensions (mm) J Termination



Dimensions (mm) G Termination







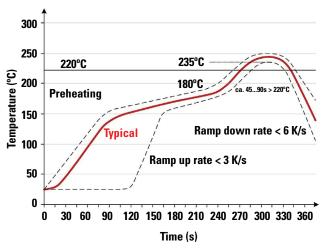
KSC3 SeriesSealed Tactile Switch for SMT 6.2 x 6.2 mm, with 3.5 mm Height Hard Actuator



Mechanical Characteristics

Part #	Operating Force FA (Newtons)	Operating Life (operations)	Travel (mm)
KSC321	2 ± 0.4	300,000	0.2 + 0.3/- 0
KSC341	3 ± 0.75	300,000	0.2 + 0.3/- 0
KSC351	5 ± 1	100,000	0.25 + 0.3/- 0

Soldering Profile



Note: Up to 2 reflow cycles in accordance with the above temperature profile

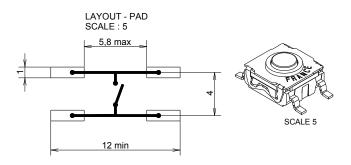
Soldering process: Depending on the application, this component is suited to the following methods:

- Terminals being silver or gold plated over a nickel barrier, the use of slightly activated flux is suitable.
- Lead free soldering process in accordance with the definition on the left.

J Terminations (mm)

LAYOUT - PAD SCALE: 5 3 max 8,6 min

G Terminations (mm)

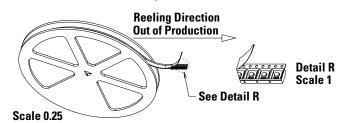




KSC3 Series Sealed Tactile Switch for SMT 6.2 x 6.2 mm, with 3.5 mm Height Hard Actuator



Tape & Reel

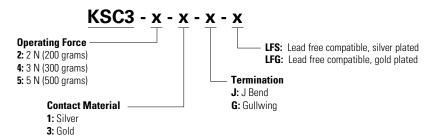


Туре	Tape & reel	
Number of Parts in Packaging	2,000	
Other Information	Tape and reel per EIA 481	
Transport Conditions	According to specification NF H00-060	

Packaging Details

Ordering Number

Our easy build-a-switch concept allows you to mix and match options to create the switch you need. To order, select desired option from each category and place it in the appropriate box. However, please note that all the combinations of these options are not feasible. For any part number different from those listed above, please consult your local representative.



Liability Limitation

This datasheet does not provide enough information for applications that require a certain level of quality or safety such as automotive, medical systems, or safety equipement. Please contact customer service for the contractual specification package.

Disclaimer Notice - Information furnished is believed to be accurate and reliable. However, users should independently evaluate the suitability of and test each product selected for their own applications. Littleffuse products are not designed for, and may not be used in, all applications. Read complete Disclaimer Notice at http://www.littelfuse.com/disclaimer-electronics.

