
L Series Miniature Slide Switches





Agency Approvals

Agency	Agency File Number
c SN °us	E42363

Specifications

	-	
Contact Rating	O contact material (LX0X, LX1X models): 4 amps @ 125 V AC or 28 V DC; 2 amps @ 250 V AC; 0.5 amp @ 125 V DC (UL).	
Electrical Life	10,000 make-and-break cycles at full load.	
Contact Resistance	Below 10 m Ω typ. initial @ 2-4 V DC, 100 mA, for both silver and gold plated contacts.	
Insulation Resistance	10 ⁹ Ω min.	
Dielectric Strength	1,000 Vrms min. @ sea level.	
Operating Temperature	-30°C to 65°C	
Storage Temperature	-30°C to 85°C	

Description

Those designing communications equipment and lighting devices turn to the L series miniature slide switch. L series switches feature positive detent, enclosed housing and your choice of maintained or momentary functions and PC or panel mounting.

Features & Benefits

- Positive detent
- Enclosed housing
- Maintained and momentary functions
- PC and panel mounting
- RoHS compliant

Applications

- Communications equipment
- Lighting devices

Materials

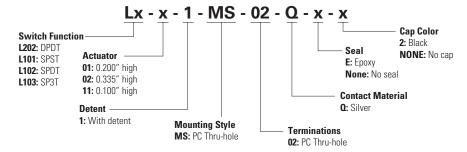
Housing	6/6 nylon (UL94-V2), black.	
Actuator	6/6 nylon (UL94-V2), black. '13' actuator, natural (standard).	
Contacts	Q contact material: Copper, silver plated	
Terminals	C Contact Material. Copper, silver plated.	
Contact Spring	Music wire or stainless steel.	
Terminal Seal	Ероху.	

Notes:

Specifications and materials listed above are for switches with standard options. For information on specific and custom switches, consult Customer Service Center.

Ordering Number

Our easy build-a-switch concept allows you to mix and match options to create the switch you need. To order, select desired option from each category and place it in the appropriate box.





L Series Miniature Slide Switches



Switch and Lock Function

No. Poles	Model No.	Switch Function	Schematic	Available Mounting Styles
	L101	SPST	1 2	
SP	L102	SPDT	1 2 3	MS
	L103	SP3T	1234	

No. Poles	Model No.	Switch Function	Schematic	Available Mounting Styles
DP	L202	DPDT	1 2 3 2 0 0 4 5 6	MS

Notes: Contacts make on side actuator thrown.

Actuator

Actuator Options for MS Mounting Style

01 0.200" 02 0.335" 11 0.100" High High High (2.54) 10 (

Notes:

No actuator color option code is required. Standard actuator color is black, other colors and heights available, consult Customer Service Center.

Option Code	Actuator Cap Colors	
2	Black for 01 and 02 actuators	
None	No cap	

Detent

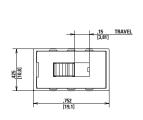
1 With Detent

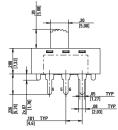
Standard with all maintained models: L101, L102, L103 and L202.

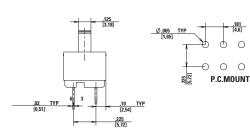
Mounting Styles

MS PC Thru-hole, 2 Position Models

L202011MS02Q (DPDT)







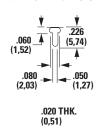
Available with:

Models: L101, L102, L103 and L202 Terminations: 02 Actuators: 01, 02 and 11 PC Mounting: 02

L Series Miniature Slide Switches



Terminations inches (mm) MS Mounting Style 02 PC Thru-hole



Contact Material

Option Code	Contact Material	Ratings	
Q	Silver	Power	LX0X models: 4 amps @ 125 V AC or 28 V DC; 2 amps @ 250 V AC; 0.5 amp @ 125 V DC (UL). LX6X models: 4 amps @ 125 V AC or 28 V DC; 2 amps @ 250 V AC(UL).

Seal

None No Seal



Cap Compatible with 02 actuators



Notes: Other colors available, consult Customer Service Center.

