## **CL Series**

## Single Pole Power Rocker Switches





## **Description**

The CL series are single pole power rocker switches, perfect for power outlet strips, HVAC units and floor care products. CL switches are resilient, feature positive detent, snap-in mounting and are available with optional illumination.

#### **Features & Benefits**

- Illuminated versions available
- Snap-in mounting
- Positive detent

### **Applications**

- Floor care products
- HVAC units
- RoHS compliant

#### Power outlet strips

## **Agency Approvals**

Agency	Agency File Number
c <b>91</b> 2°us	E42363

#### **Specifications**

Contact Rating	16 amps @ 125 VAC, 1/3 HP; 10 amps @ 250 VAC, ½ HP.			
Electrical Life	10,000 make-and-break cycles at full load.			
Dielectric Strength	1,500 Vrms min. @ sea level.			
Insulation Resistance	$10^8~\Omega$ min.			
Operating Temperature	-20°C to 80°C			

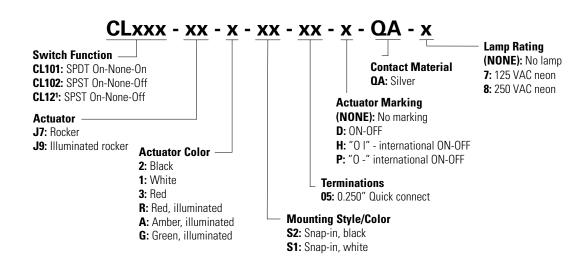
#### **Materials**

Actuator & Housing	6/6 nylon (UI 94V-2), black, matte finish.
Illuminated Actuator	Polycarbonate, matte finish.
Center Contacts	Silver plated, copper alloy.
End Contacts	Silver plated.
All Terminals	Silver plated, copper alloy.

Specifications and materials listed above are for switches with standard options. For information on specific and custom switches, consult Customer Service Center.

#### **Ordering Number**

To order, simply select desired option from each category and place in the appropriate box. For additional options not shown in catalog, consult Customer Service Center.



1. CL12 — for switches with both marking and illumination





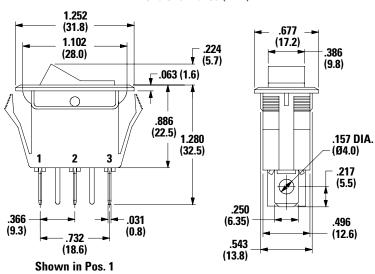


#### **Switch Function**

		Switch Function			Connected Terminals			
		C&K marking on opposite side						
No. Poles	Model No.	POS.1	POS.2	POS.3	POS.1	POS.2	POS.3	Schematic
	CL101	ON	NONE	ON	2-1	N/A	2-3	1 2 3
SP	CL102	ON	NONE	OFF	2-1	N/A	OPEN	0R 0R 0 3
CL	CL12 <sup>1</sup>	ON	IN INOINE	0/1	2-1	IV/A	OI LIV	For Illuminated Version

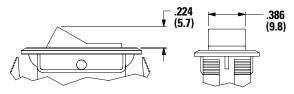
**Note:**1. CL12 — for switches with both marking and illumination

#### **Dimensions inches (mm)**



#### Actuator inches (mm)

#### J7 Rocker J9 Illuminated Rocker



Note: J9 actuator available with CL102 & CL12 switch function only.

#### **Actuator Color**

Option Code	Actuator Color
2	Black
1	White
3	Red
R	Red, Illuminated
А	Amber, Illuminated
G	Green, Illuminated



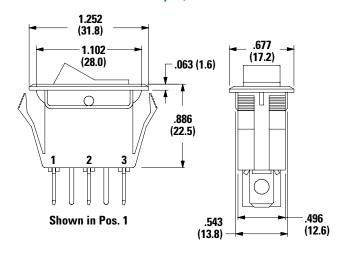
# **CL Series**

## Single Pole Power Rocker Switches



#### Mounting Style/Color inches (mm)

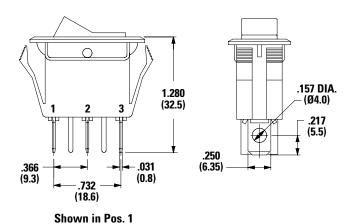
S2 Snap-in, Black S1 Snap-in, White



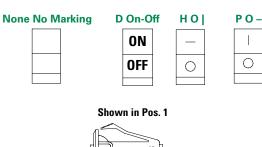
# Panel Mounting

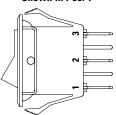
Panel Thickness	"X"	"Y"
0.030-0.049 (0.75-1.25)	1.087-0.004 (27.6-0.1)	
0.049-0.079 (1.25-2.0)	1.094-0.004 (27,8-0.1)	0.543 + .004 (13.8+0.1)
0.079-0.118 (2.0-3.0)	1.102-0.004 (28,0-0.1)	(13.0+0.1)

# Termination inches (mm) 05 0.250" Quick Connect



## **Actuator Markings**





Note: Orientation of actuator marking and terminals.

## **CL Series** Single Pole Power Rocker Switches



#### **Contact Material**

Option Code	Contact and Terminal Material	Ratings		
QA	Silver	Power	16 amps @ 125 VAC; 1/3 HP; 10 amps @ 250 VAC, ½ HP	

Notes: See Technical Data section of this catalog for RoHS compliant and compatible definitions and specifications.

#### **Lamp Rating**

(NONE) No Lamp **7** 125 VAC 33kΩ Neon  $8\,250\,VAC\,150k\Omega$  Neon

Note: Lamp rating for J9 actuator option.

**Disclaimer Notice** - Information furnished is believed to be accurate and reliable. However, users should independently evaluate the suitability of and test each product selected for their own applications. Littleffuse products are not designed for, and may not be used in, all applications. Read complete Disclaimer Notice at <a href="http://www.littleffuse.com/disclaimer-electronics">http://www.littleffuse.com/disclaimer-electronics</a>.

