



Agency Approvals

Agency	Agency File Number
c SZ °us	E42363

Specifications

	•	
Contact Rating	O contact material (S1XX, S2XX models): 6 amps @ 125 V AC; 6 amps @ 250 V AC; 1 amp @ 125 V DC . TAL	
Electrical Life	10,000 make-and-break cycles at full load.	
Contact Resistance	Below 10 m Ω typ. initial @ 2-4 V DC, 100 mA, for both silver and gold plated contacts.	
Insulation Resistance	10 ⁹ Ω min.	
Dielectric Strength	1,000 Vrms min. @ sea level.	
Operating Temperature	-30°C to 65°C	
Storage Temperature	-30°C to 85°C	

Description

Designers of portable tools, small appliances and floor care products turn to the S series switch when they need a resilient, long-lasting switch that can withstand harsh environments. The S series switch comes with enclosed housing, optional reversing option, PC or snap-in panel mounting and a range of 6 to 15 amps.

Features & Benefits

- 6 to 15 AMPS
- Enclosed housing
- PC and Snap-in panel mounting
- Reversing option
- RoHS compliant

Applications

- Portable tools
- Small appliances
- Floor care products

Materials

Housing & Top Plate	6/6 nylon (UL 94 V-2), black.			
Actuator	6/6 nylon (UL 94 V-2), black (standard).			
Contacts	O contact material: Copper cilver plated			
Terminals	Q contact material: Copper, silver plated			
Contact Spring	Music wire or stainless steel.			
Terminal Seal	Ероху.			

Notes

Any models supplied with Q, B or G contact material are RoHS compliant. Specifications and materials listed above are for switches with standard options. For information on specific and custom switches, consult Customer Service Center.



S Series Slide Switches



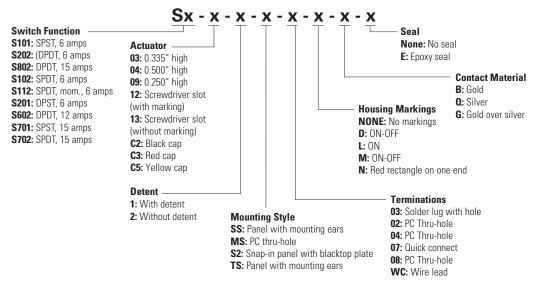
Available

Mounting Styles

ST

Ordering Number

Our easy build-a-switch concept allows you to mix and match options to create the switch you need. To order, select desired option from each category and place it in the appropriate box.



Switch Function

No.

Poles

Model

No.

No. Poles	Model No.	AMP Rating	Switch Function	Schematic	Available Mounting Styles
	S101	6	SPST	1 2	SS
SP	S102		SPDT	1 2 3	MS, SS
	S112		SPDT-MOM.	1 2 3	
SP	S701	15	SPST	1 2	C1 C2 C2 CT
S702	15	SPDT	1 2 3	S1, S2, S3, ST	

	S201		DPST	1 2	
DP	DP S202	6	DDDT	1 2 3 2 0 0 4 5 6	MS, SS, TS
	S602	12	DPDT	1 2 3	
DP	S802	15	DPDT	1 2 3 0 0 0 4 5 6	S1, S2, S3, S

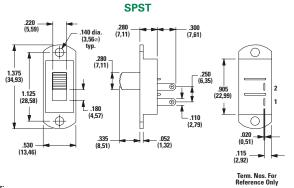
Switch

Function

Schematic

AMP

Rating



and MOM. in table indicates momentary action.

All models **W**us with all options when ordered with 'G' or 'Q' contact material. Contacts make on side actuator thrown.

1.375 (34,93) (7,11) (7,62) (7,11) (7,62) (7,62) (7,11) (7,62) (7,62) (7,11) (7,62) (7,62) (7,11) (7,62) (7,62) (7,11) (7,62) (7,62) (7,11) (7,62) (7,62) (7,11) (7,62) (7

DPDT

S Series Slide Switches









04 0.500" High

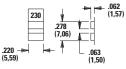
09 0.250" High





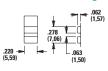








13 Screwdriver Slot (without marking)

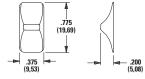


Without marking

Notes

Standard actuator color is black, other colors available, consult Customer Service Center. Alternate heights are available with '03, 04 and 09' actuators, consult Customer Service Center. Models with S2 mounting style, subtract 0.090 (2.29). Actuators '12' and '13' are available with DPST and DPDT models only.

C2; C3; C5 Snap-On Cap



Note: Available with S2 mounting style only.

Option Code 2	C1-CT Cap Colors
C2	Black
C3	Red
C5	Yellow

Notes: Actuator finish: matte. If no color is specified, black will be supplied. Colored actuator caps may also be ordered separately and user installed, see page 5.

Detent

1 With Detent

Standard with all maintained models: S101, S102, S201, S202, S602, S701, S702, and S802.

2 Without Detent

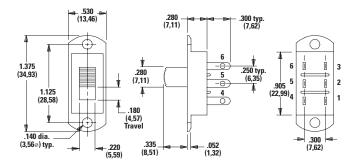
Standard with all momentary models: S112.



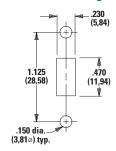


Mounting Styles

SS Panel with Mounting Ears S202031SS03Q DPDT



Panel Mounting



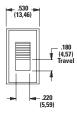
Available with:

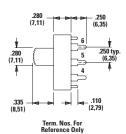
Models: \$101, \$102, \$112, \$201, \$202 and \$602

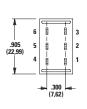
Terminations: All except 08

Actuators: 03, 04, 09, 121 and 131. 112 and 13 actuators not available with S1XX models.

MS PC Thru-hole S202031MS02Q DPDT





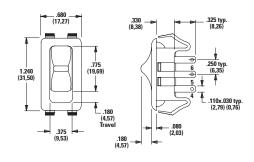


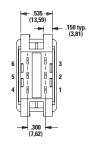
Available with: Models: S101, S102, S112, S201, S202, S602

Terminations: 02, 04 and 08

Actuators: 03, 04, 09, 12¹ and 13¹, ¹12 and 13 actuators available with S201, S202 and S602 models only. PC Mounting: For mounting information, see TERMINATIONS section.

S2 Snap-in Panel S802C21S207Q DPDT





Panel Mounting



Available With:

Models: S701, S702, and S802 Terminations: 04, 07, 57 and WC Actuators: C2, C3, C5 and O3

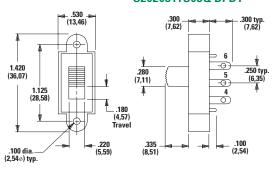
Panel Thickness: .020(0,57) - .200(5,08)

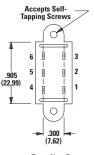




TS Panel with Mounting Ears

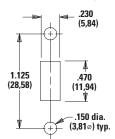
S202031TS03Q DPDT





Term. Nos. For Mo

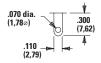
Panel Mounting



Aavailable with: Models: S201, S202, and S602 Terminations: All Actuators: 03, 04 and 12.

Terminations

03 Solder Lug with Hole





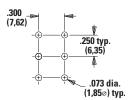
Recommended with 'MS' mounting style only.

04 PC Thru-hole



Recommended with double pole models only.

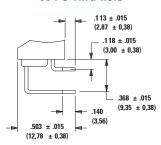
PC Mounting 02 & 04 Terminations



07 Quick Connect



08 PC Thru-hole



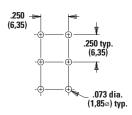
MS mounting style only.

WC Wire Lead



18 AWG wire for S1XX and S2XX models.16 AWG wire for all other models. Black wire standard, other colors and lengths available, consult Customer Service Center. UL style 1015.

PC Mounting 08 Terminations with MS Mounting Style

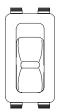


Notes: All terminals on S1XX, S2XX and S6XX models are 0.020 (0.51) thick; all terminals on S7XX and S8XX models are 0.031 (0.79) thick.

D On-Off

Top Plate Markings

None No Markings



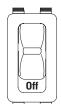
On



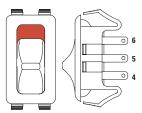


L On





N Red Rectangle on One End



Note: Orientation of actuator markings and terminals.



Contact Material

Option Code	Contact Material	Ratings		
В	Gold ¹	Low Level / Dry Circuit	0.4 VA max. @ 20 V AC or DC max.	
Q	Silver ²	Power	S1XX, S2XX models: 6 amps @ 125 V AC; 6 amps @ 250 V AC; 1 amp @ 125 V DC & S6XX models: 12 amps @ 125 V AC; 6 amps @ 250 V AC; 1 amp @ 125 V DC & S7XX, S8XX models: 15 amps @ 125 V AC; 6 amps @ 250 V AC & S14 us	
G	Gold over Silver ³	Low Level / Dry Level Circuit or Power	S1XX, S2XX models: 0.4 VA max. @ 20 V AC or DC max. or 6 amps @ 125 V AC; 6 amps @ 250 V AC; 1 amp @ 125 V DC • Nus S6XX models: 0.4 VA max. @ 20 V AC or DC max. or 12 amps @ 125 V AC; 6 amps @ 250 V AC; 1 amp @ 125 V DC • Nus S7XX, S8XX models: 0.4 VA max. @ 20 V AC or DC max. or 15 amps @ 125 V AC; 6 amps @ 250 V AC • Nus	

Notes: See Technical Data section of this catalog for RoHS compliant and compatible definitions and specifications

- 1. Contacts & Terminals: Copper, with gold plate over nickel plate.

2. Contacts & Terminals: Copper, with gold plate over inckel plate.

3. Contacts & Terminals: Copper, silver plated (standard with all termination options).

3. Contacts & Terminals: Copper, with gold plate over nickel plate over silver plate.

Any models supplied with B, Q or G contact material are RoHS compliant.

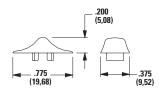
All models compliant with all options when ordered with "G" or "Q" contact material. "G" contact material is equivalent to both "B" and "Q" contact materials.

Seal



Available Hardware

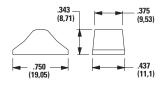
Cap, C2; C3 actuators



Part No. 121160100 WHITE 121160200 BLACK

121160300 RED Material: 6/6 Nylon Finish: Matte

Cap, 03 actuators



Part No. 121000101 WHITE

121000102 BLACK 121000103 RED Material: 6/6 Nylon Finish: Gloss

Notes: Other colors available, consult Customer Service Center.

